

# Golf Car Parking

Hints & Tips for Courteous Cart Parking in The Villages



Angled or Straight Spaces



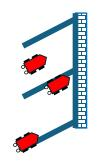
## Best Practice

## Do:

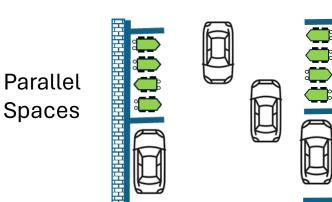
- Stagger carts in and out
- 1<sup>st</sup> cart can park in outer position
  - Easier for oncoming car to spot
- Only 2 carts per space
  - Unless you stay in cart
- Unless you know drivers of other carts

#### Don'ts:

- Hog an entire space with one cart
- Stagger across lines

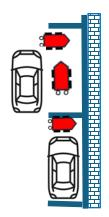


## Bad Habits



## Do:

- Park cart head-in or back in (watch curb)
- Four carts can fit in one auto space **Don'ts:**
- Park sideways in a parallel space
  - 4-passenger carts are the exception
- Hog the middle of a space with one cart
- Cross lines into auto parking space



## **NEVER:**

- · Never park in the striped area between two handicap-designated spaces
- Never park a 4-passenger car in a parallel space extending into the street
- Never block-in somebody's cart unless you communicate that you can move

## Compliments of lucy@thevillages101.com